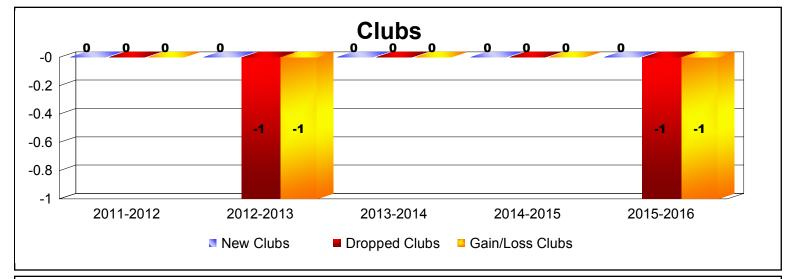
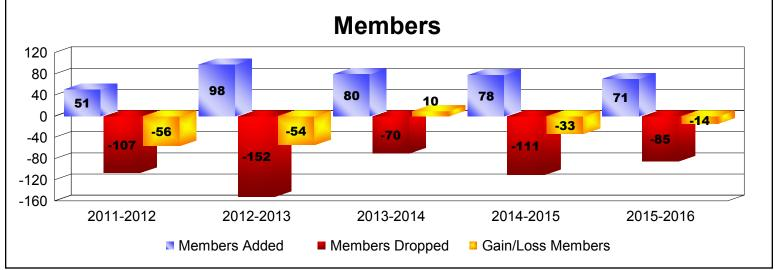
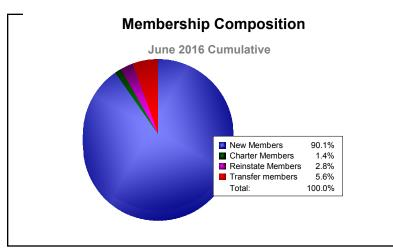
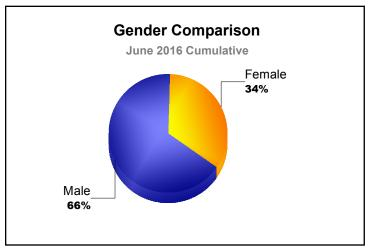
District 20 W As of June 2016 Cumulative

Year	New Clubs	Dropped Clubs	Gain/ Loss Clubs	New Members	Charter Members	Reinstate Members	Transfer Members	Total Member Added	Total Members Dropped	Gain/ Loss Members
2011-2012	0	0	0	48	0	2	1	51	-107	-56
2012-2013	0	-1	-1	79	3	9	7	98	-152	-54
2013-2014	0	0	0	70	0	8	2	80	-70	10
2014-2015	0	0	0	72	0	5	1	78	-111	-33
2015-2016	0	-1	-1	64	1	2	4	71	-85	-14
Average	0	0	0	67	1	5	3	76	-105	-29









MBR0065 Page 1 of 1 9/15/2016 10:46:09AM